

The Department of Information and Technology Services Research and Statistics 1001 Vandalay Drive Frankfort, KY 40601 (502) 573-2350

SENTENCE INFORMATION ON SPECIFIED CONVICTED CHARGES 1/1/2021 - 12/31/2022 STATEWIDE

February 9, 2023

Statistics Request Overall Description

On January 17, 2023, the Legislative Research Commission requested from Research and Statistics sentence information on specified charges convicted during CY 2021–CY 2022 statewide. The charges included in this report are provided on the Supplemental Report.

CourtNet, which provides a summary of cases statewide, was queried for the specified charges convicted ("GUILTY", "GUILTY - MULTIPLE COUNTS", "PRE-PAYABLE CITATION — PAID" or "GUILTY - SEALED SENTENCE") from 1/1/2021 through 12/31/2022. Sentence information is provided for each of the convicted charges. The sentence information only represents individual charge sentence information and does not provide the overall punishment for the case/individual.

Sentencing Information

Sentence entries for each charge may consist of the Sentence Imposed, along with any amount probated, suspended, and/or conditionally discharged, and/or sentenced to home incarceration.

The Net Sentence for each charge can be determined by subtracting the amounts probated, suspended, conditionally discharged and home incarceration (Sentence Modifications) from the Sentence Imposed.

Sentence Imposed – Sentence Modifications = **Net Sentence**

Convictions of sentences with incarceration may be fully or partially suspended. When the total amount of sentence modifications is equal to the sentenced imposed, the sentence may be considered fully suspended.

The amount of incarceration time sentenced is indicated as JORP (Jail or Prison). There are additional check boxes available to specifically indicate Jail and Prison, but these are not required, may not be used consistently, and no logical constraints restrict the use of these check boxes to given amounts of incarceration time sentenced. Some prison incarceration sentences of greater than a year may be served in county jails.

The Net Fine Amount for each charge can be determined by subtracting the amount suspended/probated, or conditionally discharged (Fine Modifications) from the Fine Amount Imposed.

Fine Amount Imposed – Fine Modifications = **Net Fine Amount**

Statistics Request Overall Description

The Net Court Costs for each charge can be determined by subtracting the amount suspended/probated, or conditionally discharged (Court Cost Modifications) from the Court Costs Imposed.

Court Costs Imposed – Court Cost Modifications = **Net Court Costs**

Amounts of time are entered in separate fields for years, months, days, and hours. To calculate a total, these should be combined into a common unit as needed.

Factors which affect the overall remaining sentence:

- When multiple sentences of imprisonment are imposed on a defendant for more than one (1) charge the multiple sentence time intervals can be ordered to run concurrently or consecutively as determined by the court at the time of sentence. The concurrent/consecutive indicator does not distinguish the charge(s) or case(s) the sentence was ordered to be concurrent/consecutive with.
 - a. <u>Concurrent Sentence</u>: A sentence for a conviction that a court orders a defendant to serve simultaneously with the defendant's sentence for a different conviction. A sentence may be fully or partially concurrent.
 - b. <u>Consecutive Sentence</u>: A sentence for a conviction that a court orders a defendant to serve only after he has discharged a sentence for a different conviction. A sentence may be fully or partially consecutive.
- > There are additional checkboxes to capture conditional discharge time. These checkboxes are not taken into consideration within this report. These charges may be reported in the "other penalty" category.
- Probation violations involve conduct that violates any judicial order imposing supervision of a defendant. Violations of probation and supervised release may result in "Probation Revocation" which is the annulment, cancellation, or reversal of an act, with regard to probation or supervised release, the term generally refers to the judicial act of canceling the supervision in response to offender violation of the terms of supervision and imposing a term of incarceration.
- Shock probation is a form of conditional early release from prison (before the full term of imprisonment expires). Upon violation of a parole condition, a parolee may be placed back in prison to complete the remainder of the sentence. (KRS 439.265)
- > <u>Set Aside/Vacated Sentence</u> When a sentence for one or more charges is set aside or vacated, the sentence information is removed and can no longer be reported.
- Expungement of Conviction When one or more charges within a case is granted expungement, it can no longer be reported as the sentence information as these charges are removed as part of the expungement process.

Statistical Tables (23_RS3004 & 23_RS3020)

23 RS3004 Supplemental list:

Provides a list of offenses gueried for this report sorted by KRS.

Statistical Tables (23 RS3004 & 23 RS3020)

23_RS3020 Statistical Report:

This report provides conviction information for specified charges and sentencing information for the specified charges convicted calendar years 2021 and 2022. The report is grouped by Jurisdiction, KRS and charge level.

Page 1: Provides a horizontal bar graph (Figure 1) with the charges convicted grouped by KRS and charge level. The cross table (Table 1) provides the counts of the charges in Figure 1, along with the distinct count of cases.

Page 2: Provides a horizontal bar graph (Figure 2) with the charges convicted grouped by KRS and charge level per CY. The cross table (Table 2) provides the counts of the charges in Figure 2, along with the distinct count of cases.

Pages 3 through 9 Provide Circuit Court criminal case (CR) sentence information.

Page 3: Provides a cross table **(Table 3)** of the convicted charges, percent of charges and the distinct count of cases sorted by the highest sentence penalty per each of the convicted charges.

A sentence can have more than one penalty, this table reports the charge by the <u>first</u> penalty criterion satisfied in the hierarchy below:

- Incarcerated Prison
- Incarcerated Jail
- Alternative Home Incarceration
- Alternative Probation
- Alternative Conditionally Discharged
- Pay Fine
- Pay Court Cost
- No Sentence
- Alternative/Other Penalty

*Note: For this report no such charges were indicated as having *Death, Life, or 25 Years No Parole,* during the specified timeframe.

Page 4: Provides a cross table (Table 4) with the charges with jail/prison time imposed:

Sentenced Imposed:

The total prison/jail sentences imposed is equal to the sum of (a + b + c)The total prison/jail net sentence is equal to the sum of (a + b)

- a. Time imposed partially suspended/probated, or conditionally discharged.
- b. Time imposed was <u>not</u> suspended/probated, or conditionally discharged.
- c. Time imposed totally suspended/probated, or conditionally discharged.

Probated: The total charges given probation is equal to the sum of (d + e)

- d. Charges with supervised probation.
- e. Charges with unsupervised probation.

Statistical Tables (23_RS3004 & 23_RS3020)

Page 5: The cross table (Table 5) with the "Prison and/or Jail Sentence Imposed" (in years) and cross table (Table 6) with the "Prison and/or Jail Net Sentence" (in years) by charge level and class including the following measures:

- Count of charges convicted.
- Mean (Average) length of time.
- Median (50th Percentile) lengths of time.

Page 6: Provides a cross table **(Table 7)** for KRS 218A.1416 & 218A.1417 sorted by sentence penalty type per sentence alternatives:

- Alcohol/Drug Education
- Traffic School
- Community Service Imposed
- Restitution
- Undergo Treatment
- CPD Other (Conditionally Probated or Discharged)
- Sentence Other
- Remain in Area
- Report to Probation Officer
- Notify Probation Officer
- Permit Probation Officer Visit

Note: Charges can be given multiple conditions therefore, the same charge may be counted in multiple sentence alternative conditions categories.

Page 7: Provides a continuation of cross table **(Table 7)** for KRS 218A.1422 & 218A.1430 sorted by sentence penalty type per sentence alternatives listed above.

Page 8: Provides a cross table **(Table 8)** has the convictions in which the sentence included a fine amount imposed. The total charges with fines imposed is equal to the sum of (a + b + c).

- a. Charges with a fine amount imposed, partially suspended, or conditionally discharged.
- b. Charges with a fine amount imposed, not suspended, probated, or conditionally discharged.
- c. Charges with a fine amount imposed, totally suspended, probated, or conditionally discharged.

Page 9: Provides a cross table (**Table 9**) has the convictions in which the sentence included court costs imposed. The total charges with court costs imposed is equal to the sum of (a + b + c).

- a. Charges with cost amount imposed, partially suspended, or conditionally discharged.
- b. Charges with cost amount imposed, not suspended, probated, or conditionally discharged.
- c. Charges with cost amount imposed, totally suspended, probated, or conditionally discharged.

Pages 10 through 16 Provide sentence information in the same format as Circuit Court sentence information, except for the District Court traffic (T), misdemeanor (M) and felony (F) cases.

Page 10: The cross table **(Table 10)** provide charges by the highest sentence penalty.

Statistical Tables (23 RS3004 & 23 RS3020)

Page 11: The cross table **(Table 11)** provide charges with the "*Prison and/or Jail Sentence Imposed*" (in days).

Page 12: The cross tables (Table 12 & Table 13) provide the Sentence Imposed and Net Sentence.

Page 13 & 14: The cross table (Table 14) provide the sentence penalty type per sentence alternatives.

Page 15: The cross table (Table 15) those which the sentence included a fine amount imposed.

Page 16: The cross table (Table 16) those which the sentence included court costs imposed.

Statistical Analysis Considerations:

- These statistics represent a snapshot in time as of the date the data was queried.
- The sentence information in this report represents only the sentence ordered for that *charge* and does not provide the overall punishment for the case or for the individual.
- > Sentence time entered represents the sentence ordered by the court. Subsequent modifications by the Department of Corrections to the length of incarceration is not reflected in this report.
- A case may consist of one or multiple charges. The report's count of cases represents a distinct count of case numbers, regardless of the number of charges within the case.
- Counts of cases do not necessarily represent counts of unique individuals.
- ➤ Charges consist of all original and amended charges within a case.

Data Variab	les Requested	
Database	Data Variable	Description
CourtNet	Calendar Year	The calendar year is January 1 through December 31 and is based on the charge disposition date.
	Charge Disposition Date	The date in which each charge was disposed. Different charges within the same case may have separate disposition dates.
	Jurisdiction	The jurisdiction in which each case was filed. This report includes Circuit and District Court jurisdictions.
	Charge Disposition	 Convicted charge disposition types include: G – Guilty GM – Guilty - Multiple Counts GSS – Guilty - Sealed Sentence PRPD – Prepaid
	Charges	A count of charges convicted with the charge disposition of Guilty, Guilty Multiple Counts (Obsolete), Guilty-Sealed Sentence (Obsolete), and Pre-Payable Citation Paid.
	Cases	The total number of distinct cases including any of the charges convicted.
	Mean (Avg)	The mean (average) sentencing length in days.
	Median	Within each charge, 50% of sentences have a sentence length longer than the 50 th percentile (median) and 50% have a

Data Variab	les Requested	
		sentence length shorter than the 50 th percentile. The median may be a better normative indicator for an exponential distribution of sentence length than the mean.
	UOR Code and Description	The code and description which identifies the specific offense charge brought against the defendant.
Sentencing Information	Incarcerated: Jail	The total number of convictions in which the defendant was sentenced to a year or less in <i>jail</i> in which has remaining time amount of time after the subtraction of the following: probated/suspended time, conditionally discharged time, and home incarceration time. Sentence screen with only the conditionally discharged time captured in the checkbox or memo field will not be included in the calculation.
	Incarcerated: Prison	The total number of convictions in which the defendant was sentenced to a year or less in <i>prison</i> in which has remaining time amount of time after the subtraction of the following: probated/suspended time, conditionally discharged time, and home incarceration time. Sentence screen with only the conditionally discharged time captured in the checkbox or memo field will not be included in the calculation.
	Sentenced Life/Death/25 Years No Parole.	This is collected within checkboxes, this report provides only a count of charges which had a checkbox marked in the following order: • Death Sentence • Life Sentence • 25 Years No Parole
	Alternative Sentence	When a person who has been convicted of an offense or who has entered a plea of guilty to an offense is not sentenced to imprisonment, the court may impose another sentence penalty including:
		Alternative Home Incarceration: The use of a monitoring device to facilitate the individual's ability to maintain gainful employment or to participate in programs approved as a condition of his or her incarceration, or both, using the person's home for purposes of confinement.
		Probation: The individual may be sentenced to a period of unsupervised or supervised probation, during which they are expected to comply with rules and requirements imposed by the court or by a probation officer. Probation may involve a condition of a short amount of incarceration (such as weekends in jail), confinement in a halfway house, or home detention.
		Conditionally Discharged: Sentence time may be conditionally discharged. The court may modify or alter the conditions if the defendant commits an additional offense or violates a condition,

Data Variables Requested	
	revoke the sentence at any time prior to the expiration or termination of the period of conditional discharge.
	Restitution : Money owed to a victim of an offense to compensate for damages caused by the defendant. Restitution may be ordered as part of a sentence, and in some types of cases, is mandatory (see KRS 532.032)
	Alcohol Drug Education (ADE): In addition to any other penalty prescribed, the court may sentence the person to attend an alcohol or substance abuse education or treatment program.
	Community Service: The court may order the individual to participate in unpaid work in local community instead of sentence time.
	State Traffic School (STS): A program offered by the Kentucky Transportation Cabinet for only those who have a Kentucky driver's license. Completing the State Traffic School program avoids points assessed on a driver's license and is a plea of guilt, to the charge.
	Pay Fine: A fine not totally suspended, probated, or conditionally discharged.
	Pay Court Cost: A court cost not totally suspended, probated, or conditionally discharged.
	Other Penalty: Sentence conditions which do not fall into any of the defined categories above.
No Sentence	The charge has been disposed as a conviction; however, sentence information has not either been given or entered.

Disclaimer Associated with KCOJ/AOC Database(s) and Element(s)

RESEARCH AND STATISTICS DISCLAIMER

Information received from KYCourts/CourtNet is subject to change(s), reprogramming, modification(s) of format and availability at the direction of the Administrative Office of the Courts (AOC), and may not at any particular moment reflect the true status of court cases due to ordinary limitation(s), delay(s) or error(s) in the system's operation. The KYCourts/CourtNet database is not a real-time system. All datasets are a snapshot of case data at the time a query is run. Case counts are not counts of individuals as some persons may have multiple cases.

The AOC disclaims any warranties as to the validity of the information obtained from KYCourts/CourtNet. The recipient is solely responsible for verifying information received from

Disclaimer Associated with KCOJ/AOC Database(s) and Element(s)

KYCourts/CourtNet through the cross-referencing of official court records. The AOC shall not be liable to the recipient, or to any third party using the system or information obtained therefrom, for any damages whatsoever arising out of the use of KYCourts/CourtNet.

RESEARCH AND STATISTICS UOR CODE DISCLAIMER

The Kentucky State Police (KSP) assigns the Kentucky Uniform Crime Reporting Codes (UOR Codes) to criminal offenses in the Commonwealth of Kentucky. The KSP official list of UOR Codes by KRS number and descriptor can be obtained at the KSP's website at www.kentuckystatepolice.org.

The AOC assigns and maintains codes that are used within the Court of Justice Case Management System for statistical and reporting purposes. These codes are used to identify local and city ordinances, as well as codes for general administrative purposes. The AOC official list of UOR Codes with KRS number and descriptor can be obtained at the Court of Justice Website at courts.ky.gov/aoc/statistical reports. The AOC UOR Code Listing is for informational purposes only and the information is subject to change, reprogramming, modifications of format, and availability at the direction of the Administrative Office of the Courts (AOC).

A query for data based on specified charges will include each UOR code specified and possible supplemental codes. Supplemental codes (or "ASCF" codes) to any UOR code include: 1) attempt, 2) solicitation, 3) conspiracy, 4) facilitation, 5) complicity, and 6) enhancement. In total, UOR codes contain seven digits. The first six digits are specific to that charge. The seventh digit indicates if there is a supplemental code. A "0" as the seventh digit means that is the primary UOR code and it does not have a supplemental code. If there are supplemental codes, the "0" will change to a 1, 2, 3, 4, 5, or 6 (the numbering corresponds to the list above). An enhancement does not exist on all UOR codes. When a supplemental code does not appear within a dataset, charge(s) did not occur during this period. The presence of "*obs" within the description of a UOR code indicates an obsolete UOR code. However, the code is still present within the KYCourts/CourtNet database and may still be utilized. Not every UOR code included in the query will have charges associated with it in each calendar year examined. Some cases may contain multiple charges; therefore, charge counts may exceed case counts. The number of cases cannot be inferred as the number of individuals as multiple cases may have the same defendant.

The AOC disclaims and makes no warranty, express or implied, nor assumes any legal liability or responsibility, for the validity, accuracy, correctness, or completeness of any information that is available and/or obtained through this listing. The recipient is solely responsible for verifying the accuracy of the information received from the official owner of the UOR Codes, the KSP. Furthermore, the AOC shall not be liable to the recipient, the recipient's heirs and assigns, next of kin or to any third party, for any and all claims, demands, losses or damages arising from the usage of this list and/or information contained therein.



ADMINISTRATIVE OFFICE OF THE COURTS Research & Statistics

The UOR Codes listed below were queried for the offense report. (This listing includes the base code only, the addtional ASCF's are included in the query)

Charge Level and class	KRS	UOR	Description	Obsolete
Felony C	218A.1430	0423930	TRAFFICKING IN SYNTHETIC DRUGSS-2ND OR SUBSEQUENT OFFENSE	No
Felony D	218A.1416	0422320	*OBS* POSS CONT SUB, 2ND DEGREE, 2ND OR > - DRUG UNSPECIFIED	Yes
		0422340	*OBS* POSS CONT SUB, 2ND DEGREE, 2ND OR > OFF - AMPHETAMINE	Yes
		0422360	*OBS* POSS CONT SUB, 2ND DEGREE, 2ND> OFF - BARBITUATE	Yes
		0422380	*OBS* POSS CONT SUB, 2ND DEGREE, 2ND OR > OFFENSE - CODEINE	Yes
		0422400	*OBS* POSS CONT SUB, 2ND DEGREE, 2ND OR > OFF - HALLUCINOGEN	Yes
		0422560	*OBS* POSS CONT SUB, 2ND DEGREE, 2ND OR > ANABOLIC STEROID	Yes
	218A.1417	0422620	*OBS* POSS CONT SUB, 3RD DEGREE, 2ND OR>OFF-DRUG UNSPECIFIED	Yes
	218A.1422	0356090	*OBS* POSS MARIJUANA < 8 OZ-2ND OR> OFF	Yes
	218A.1430	0423870	*OBS* TRAFFICKING SYNTHETIC DRUGS 2ND OR > OFF CLASS D FEL	Yes
		0423910	TRAFFICKING IN SYNTHETIC DRUGS - 1ST OFFENSE	No
		0423970	POSSESSION OF SYNTHETIC DRUGS-2ND OFFENSE	No
Misdemeanor A	218A.1416	0218140	POSS CONT SUB, 2ND DEGREE, 1ST OFFENSE	No
		0422310	*OBS* POSS CONT SUB, 2ND DEGREE, 1ST OFF -DRUG UNSPECIFIED	Yes
		0422330	*OBS* POSS CONT SUB, 2ND DEGREE, 1ST OFFENSE - AMPHETAMINE	Yes
		0422350	*OBS* POSS CONT SUB, 2ND DEGREE, 1ST OFF - BARBITUATE	Yes
		0422370	*OBS* POSS CONT SUB, 2ND DEGREE, 1ST OFFENSE - CODEINE	Yes
		0422390	*OBS* POSS CONT SUB, 2ND DEGREE, 1ST OFFENSE-HALLUCINOGEN	Yes
		0422410	POSS CONT SUB, 2ND DEGREE - AMPHETAMINE	No
		0422420	POSS CONT SUB, 2ND DEGREE - BARBITUATE	No
		0422430	POSS CONT SUB, 2ND DEGREE - HALLUCINOGEN	No
		0422440	POSS CONT SUB, 2ND DEGREE - ANABOLIC STEROID	No
		0422450	POSS CONT SUB, 2ND DEGREE - DRUG UNSPECIFIED	No
		0422460	POSS CONT SUB, 2ND DEGREE - CODEINE	No
		0422550	*OBS* POSS CONT SUB-2ND DEGREE-1ST OFF-ANABOLIC STEROID	Yes
	218A.1417	0422610	*OBS* POSS CONT SUB, 3RD DEGREE, 1ST OFF - DRUG UNSPECIFIED	Yes
		0422630	POSS CONT SUB, 3RD DEGREE - DRUG UNSPECIFIED	No
	218A.1422	0423310	*OBS* POSSESSION OF MARIJUANA	Yes
	218A.1430	0423860	*OBS* TRAFFICKING SYNTHETIC DRUGS 1ST OFFENSE - CLASS A MISD	Yes
		0423950	POSSESSION OF SYNTHETIC DRUGS-1ST OFFENSE	No
Misdemeanor B	218A.1422	0423300	POSS OF MARIJUANA	No
	218A.1430	0423900	*OBS* POSSESSION OF SYNTHETIC DRUGS - CLASS B MISDEMEANOR	Yes

THE OF THE PARTY O

ADMINISTRATIVE OFFICE OF THE COURTS

Research and Statistics

Specified Charges Convicted CY 2021 - CY 2022 STATEWIDE

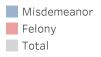


Figure 1: Charges Convicted per Jurisdiction

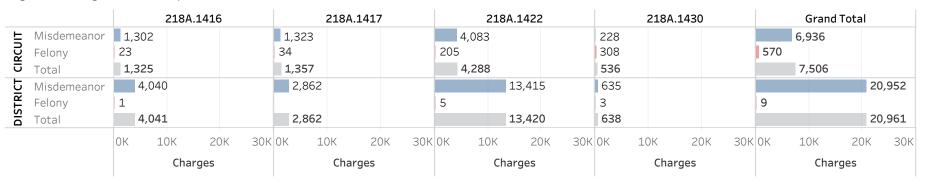


Table 1: Charges Convicted per Jurisdiction

		218A.141	.6	218A.141	7	218A.14	22	218A.143	0	Grand To	ital
		Charges	Cases	Charges	Cases	Charges	Cases	Charges	Cases	Charges	Cases
늘	Misdemeanor	1,302	1,252	1,323	1,211	4,083	4,066	228	225	6,936	6,027
SCU	Felony	23	20	34	31	205	204	308	294	570	523
5	Total	1,325	1,271	1,357	1,242	4,288	4,267	536	518	7,506	6,499
CT	Misdemeanor	4,040	3,842	2,862	2,512	13,415	13,402	635	633	20,952	19,491
TR	Felony	1	1			5	5	3	3	9	9
DIS	Total	4,041	3,842	2,862	2,512	13,420	13,407	638	635	20,961	19,498

 $[\]ensuremath{^{*}}$ This data is provided from the CourtNet database.

^{*} Charges consist of all convicted charges within a case. A case may consist of one or multiple charges, the distinct count on cases counts the case only once.

Misdemeanor

ADMINISTRATIVE OFFICE OF THE COURTS

Research and Statistics

Specified Charges Disposed CY 2021 - CY 2022 STATEWIDE

Figure 2: Charges Convicted by Charge Level abd KRS per CY

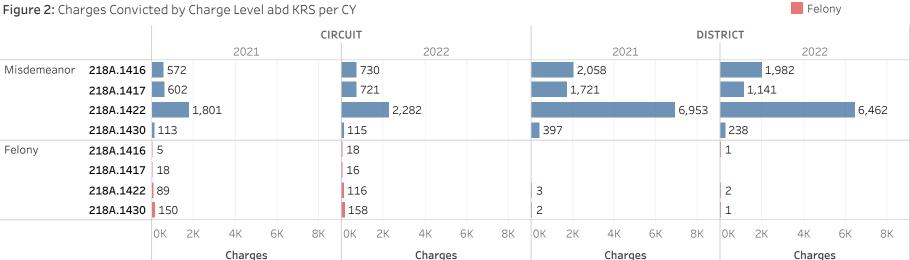


Table 2: Charges Convicted by Charge Level and KRS per CY

				CIRCUI	IT					DISTRI	СТ		
		2021		2022		Tot	al	2021	-	2022		Tota	ıl
		Charges	Cases	Charges	Cases	Charges	Cases	Charges	Cases	Charges	Cases	Charges	Cases
Misdemeanor	218A.1416	572	558	730	695	1,302	1,252	2,058	1,959	1,982	1,883	4,040	3,842
	218A.1417	602	557	721	654	1,323	1,211	1,721	1,433	1,141	1,079	2,862	2,512
	218A.1422	1,801	1,790	2,282	2,276	4,083	4,066	6,953	6,941	6,462	6,461	13,415	13,402
	218A.1430	113	112	115	113	228	225	397	396	238	237	635	633
	Total	3,088	2,683	3,848	3,345	6,936	6,027	11,129	10,255	9,823	9,237	20,952	19,491
Felony	218A.1416	5	5	18	15	23	20			1	1	1	1
	218A.1417	18	15	16	16	34	31						
	218A.1422	89	88	116	116	205	204	3	3	2	2	5	5
	218A.1430	150	140	158	154	308	294	2	2	1	1	3	3
	Total	262	241	308	282	570	523	5	5	4	4	9	9
Grand Total		3,350	2,902	4,156	3,598	7,506	6,499	11,134	10,259	9,827	9,240	20,961	19,498

^{*} This data is provided from the CourtNet database.

Run Date: 1/31/2023

Page 2 of 16

^{*} Charges consist of all convicted charges within a case. A case may consist of one or multiple charges, the distinct count on cases counts the case only once.

Carlot Top Junior

ADMINISTRATIVE OFFICE OF THE COURTS Research and Statistics

Sentence Information on Specified Charges Convicted CY 2021 - CY 2022 STATEWIDE

Table 3: Charges Convicted Categorized by Highest Sentence Penalty Type Served

		2	218A.1416		2	218A.1417		2	218A.1422	2	2	218A.1430)	C	arand Tota	ıl
		Charges	% of Chgs	Cases	Charges	% of Chgs	Cases									
Felony	Incarcerated Prison	7	30.4%	7	15	44.1%	13	64	31.2%	64	86	27.9%	82	172	30.2%	155
	Incarcerated Jail	4	17.4%	4	2	5.9%	1	33	16.1%	32	44	14.3%	40	83	14.6%	74
	Alternative: Probation	8	34.8%	7	13	38.2%	13	66	32.2%	66	142	46.1%	136	229	40.2%	215
	Alternative: Cond. Discharged							1	0.5%	1	6	1.9%	6	7	1.2%	7
	Pay Fine Amount							2	1.0%	2				2	0.4%	2
	Pay Court Cost	2	8.7%	2				7	3.4%	7	6	1.9%	6	15	2.6%	15
	No Sentence							2	1.0%	2	1	0.3%	1	3	0.5%	3
	Alternative/Other Penalty	2	8.7%	2	4	11.8%	4	30	14.6%	30	23	7.5%	23	59	10.4%	56
	Total	23	100.0%	20	34	100.0%	31	205	100.0%	204	308	100.0%	294	570	100.0%	523
Misdemeanor	Incarcerated Prison	10	0.8%	10	4	0.3%	4	14	0.3%	14	2	0.9%	2	30	0.4%	29
	Incarcerated Jail	475	36.5%	461	466	35.2%	424	1,474	36.1%	1,468	80	35.1%	79	2,495	36.0%	2,170
	Alternative: Home Incarceration	1	0.1%	1				1	0.0%	1				2	0.0%	2
	Alternative: Probation	484	37.2%	463	487	36.8%	454	1,357	33.3%	1,349	92	40.4%	91	2,420	34.9%	2,091
	Alternative: Cond. Discharged	109	8.4%	105	105	7.9%	96	391	9.6%	390	19	8.3%	19	624	9.0%	562
	Pay Fine Amount	8	0.6%	8	1	0.1%	1	45	1.1%	45	1	0.4%	1	55	0.8%	53
	Pay Court Cost	34	2.6%	34	10	0.8%	10	51	1.2%	51	4	1.8%	4	99	1.4%	99
	No Sentence	13	1.0%	13	10	0.8%	9	27	0.7%	27	2	0.9%	2	52	0.7%	44
	Alternative/Other Penalty	168	12.9%	161	240	18.1%	216	721	17.7%	721	28	12.3%	27	1,157	16.7%	1,030
	Total	1,302	100.0%	1,252	1,323	100.0%	1,211	4,081	100.0%	4,064	228	100.0%	225	6,934	100.0%	6,025
Grand Total		1,325	100.0%	1,271	1,357	100.0%	1,242	4,286	100.0%	4,265	536	100.0%	518	7,504	100.0%	6,497

^{*} Data is provided from the CourtNet database.

^{*} Charges consist of all convicted charges within a case. A case may consist of one or multiple charges, the distinct count on cases counts the case only once.

ADMINISTRATIVE OFFICE OF THE COURTS Research and Statistics

Sentence Information on Specified Charges Convicted CY 2021 - CY 2022 STATEWIDE

CIRCUIT COURT - CIRCUIT CRIMINAL CASES

Table 4: Charges with "Prison or Jail Time Imposed"

		218A.14	16	218A.14	17	218A.14	22	218A.143	80	Cuand Takal
		Prison	Jail	Prison	Jail	Prison	Jail	Prison	Jail	Grand Total
Felony	Sentence Time Imposed	16	7	28	6	141	61	213	93	565
•	a. Sentence Time Partially Susp/CD/HIP	0	0	0	0	1	0	0	0	1
	b. Sentence Time No Susp/CD/HIP	7	4	15	2	64	33	86	45	256
	Sentence Incarceration	7	4	15	2	65	33	86	45	257
	c. Sentence Time: All Susp/CD/HIP	9	3	13	4	76	28	127	48	308
	Sentence Probated	5	3	9	4	43	23	105	37	229
	a. Supervised Probation Time	5	2	9	3	42	22	105	35	223
	b. Unsupervised Probation	0	1	0	1	1	1	0	2	6
	Home Incarceration Imposed	0	0	0	0	0	0	0	0	0
Misdemeanor	Sentence Time Imposed	17	1,256	12	1,293	33	3,960	3	219	6,793
	a. Sentence Time Partially Susp/CD/HIP	0	5	4	5	1	13	0	0	28
	b. Sentence Time No Susp/CD/HIP	10	495	4	467	14	1,516	2	83	2,591
	Sentence Incarceration	10	500	8	472	15	1,529	2	83	2,619
	c. Sentence Time: All Susp/CD/HIP	7	754	4	807	18	2,402	1	135	4,128
	Sentence Probated	5	482	4	486	7	1,355	1	91	2,431
	a. Supervised Probation Time	5	319	4	420	7	1,182	1	78	2,016
	b. Unsupervised Probation	0	163	0	66	0	173	0	13	415
	Home Incarceration Imposed	1	0	0	0	0	1	0	0	2

Summary Felony & Misdemeanor Charges with "Prison or Jail Time Imposed"

	218A.14	116	218A.14	17	218A.14	22	218A.1430		Grand Total
	Prison	Jail	Prison	Jail	Prison	Jail	Prison	Jail	Grand Total
Sentence Time Imposed	33	1,263	40	1,299	174	4,021	216	312	7,358
a. Sentence Time Partially Susp/CD/HIP	0	5	4	5	2	13	0	0	29
b. Sentence Time No Susp/CD/HIP	17	499	19	469	78	1,549	88	128	2,847
Sentence Incarceration	17	504	23	474	80	1,562	88	128	2,876
c. Sentence Time: All Susp/CD/HIP	16	757	17	811	94	2,430	128	183	4,436
Sentence Probated	10	485	13	490	50	1,378	106	128	2,660
a. Supervised Probation Time	10	321	13	423	49	1,204	106	113	2,239
b. Unsupervised Probation	0	164	0	67	1	174	0	15	421
Home Incarceration Imposed	1	0	0	0	0	1	0	0	2

^{*} Data is provided from the CourtNet database.

^{*} Charges consist of all convicted charges within a case. A case may consist of one or multiple charges, the distinct count on cases counts the case only once.

THO PARTY OF JUNE

ADMINISTRATIVE OFFICE OF THE COURTS

Research and Statistics

Sentence Information on Specified Charges Convicted CY 2021 - CY 2022 STATEWIDE

Table 5: "Prison and Jail Imposed Time" (in Years) by Charge Level and Class

			Prison			Jail	
		Charges	Avg. Sentence Imposed Yrs	Median Sentence Imposed Yrs	Charges	Avg. Sentence Imposed Yrs	Median Sentence Imposed Yrs
218A.1416	Felony	16	3.9	4.5	7	1.0	1.0
	Misdemeanor	17	5.9	3.0	1,256	0.9	1.0
218A.1417	Felony	28	4.1	5.0	6	1.0	1.0
	Misdemeanor	12	13.3	5.0	1,293	0.9	1.0
218A.1422	Felony	141	4.2	5.0	61	1.0	1.0
	Misdemeanor	33	7.0	5.0	3,960	0.2	0.1
218A.1430	Felony	213	4.0	3.0	93	1.0	1.0
	Misdemeanor	3	2.7	3.0	219	0.9	1.0
Grand Total		463	4.6	4.0	6,895	0.5	0.1

Table 6: "Prison and Jail Incarceration Time" (in Years) by Charge Level and Class

			Incarcerated Prison			Incarcerated Jail	
		Charges	Avg. Net Incarceration Yrs	Median Net Incarceration Yrs	Charges	Avg. Net Incarceration Yrs	Median Net Incarceration Yrs
218A.1416	Felony	7	3.7	4.0	4	1.0	1.0
	Misdemeanor	10	4.8	3.0	500	0.8	1.0
218A.1417	Felony	15	4.1	5.0	2	1.0	1.0
	Misdemeanor	4	8.3	9.5	476	0.8	1.0
218A.1422	Felony	65	4.3	5.0	33	1.1	1.0
	Misdemeanor	14	5.5	5.0	1,530	0.1	0.1
218A.1430	Felony	86	4.8	5.0	45	1.0	1.0
	Misdemeanor	2	3.0	3.0	83	0.9	1.0
Grand Total		203	4.7	5.0	2,673	0.4	0.1

^{*} Data is provided from the CourtNet database.

^{*} Charges consist of all convicted charges within a case. A case may consist of one or multiple charges, the distinct count on cases counts the case only once.

THE OF THE PARTY OF JUST AND THE PARTY OF JU

ADMINISTRATIVE OFFICE OF THE COURTS Research and Statistics

Sentence Information on Specified Charges Convicted CY 2021 - CY 2022 STATEWIDE

Table 7: Alternative Sentence and Conditions by Sentence Penalty Type (KRS 218A.1416 & 218A.1417) (Charges can have multiple conditions)

		Incarcerated Prison	Incarcerated Jail	Alternative: Home Incarceration	Alternative: Probation	Alternative: Cond. Discharged	Pay Fine Amount	Pay Court Cost	Alternative/ Other Penalty	Grand Tota
218A.1416	1. Charges	17	479	1	492	109	8	36	170	1,312
	2. Cases	16	465	1	470	105	8	36	163	1,258
	Alcohol Drug Education	0	0	0	1	0	0	0	0	1
	Traffic School	0	0	0	0	0	0	0	0	C
	Community Service	0	1	0	4	0	0	0	0	5
	Restitution	0	1	0	0	0	0	0	0	1
	Undergo Treatment	0	3	0	35	2	1	3	10	54
	CPD Other	0	0	0	0	0	0	0	0	C
	Sentence Other	0	0	0	0	0	0	0	0	(
	Remain in Area	0	0	0	2	0	0	1	1	4
	Report to Probation Officer	0	2	0	79	2	1	8	34	126
	Notify Probation Officer	0	0	0	58	1	1	5	24	89
	Permit Probation Officer Visit	0	0	0	69	1	1	5	27	103
218A.1417	1. Charges	19	468		500	105	1	10	244	1,347
	2. Cases	17	425		467	96	1	10	220	1,233
	Alcohol Drug Education	0	0		1	0	0	0	1	2
	Traffic School	0	0		0	0	0	0	0	(
	Community Service	0	0		2	0	0	0	0	2
	Restitution	0	1		0	0	0	0	3	4
	Undergo Treatment	0	2		47	0	0	0	14	63
	CPD Other	0	0		1	0	0	0	0	1
	Sentence Other	0	0		0	0	0	0	0	C
	Remain in Area	0	0		0	5	0	0	3	8
	Report to Probation Officer	0	2		149	3	0	3	34	191
	Notify Probation Officer	0	2		128	0	0	1	25	156
	Permit Probation Officer Visit	0	2		134	2	0	2	29	169

^{*} Data is provided from the CourtNet database.

^{*} Charges consist of all convicted charges within a case. A case may consist of one or multiple charges, the distinct count on cases counts the case only once.

STATON JUNE

ADMINISTRATIVE OFFICE OF THE COURTS Research and Statistics

Sentence Information on Specified Charges Convicted CY 2021 - CY 2022 STATEWIDE

CIRCUIT COURT - CIRCUIT CRIMINAL CASES

Table 7 (Cont.): Alternative Sentence and Conditions by Sentence Penalty Type (KRS 218A.1422 & 218A.1430) (Charges can have multiple conditions)

		Incarcerated Prison	Incarcerated Jail	Alternative: Home Incarceration	Alternative: Probation	Alternative: Cond. Discharged	Pay Fine Amount	Pay Court Cost	Alternative/ Other Penalty	Grand Tota
218A.1422	1. Charges	78	1,507	1	1,423	392	47	58	751	4,257
	2. Cases	78	1,500	1	1,414	391	47	58	751	4,236
	Alcohol Drug Education	0	0	0	2	0	0	0	2	4
	Traffic School	0	0	0	0	0	0	0	0	C
	Community Service	0	0	0	3	5	0	1	2	11
	Restitution	0	1	0	3	1	0	0	4	9
	Undergo Treatment	1	11	0	133	11	0	8	76	240
	CPD Other	0	0	0	0	0	0	0	0	O
	Sentence Other	0	0	0	0	0	0	0	0	C
	Remain in Area	0	0	0	4	4	0	5	22	35
	Report to Probation Officer	0	6	0	421	14	1	17	143	602
	Notify Probation Officer	0	3	0	337	13	0	10	105	468
	Permit Probation Officer Visit	0	4	0	351	12	0	12	125	504
218A.1430	1. Charges	88	124		234	25	1	10	51	533
	2. Cases	84	118		227	25	1	10	50	515
	Alcohol Drug Education	0	0		0	0	0	0	0	C
	Traffic School	0	0		0	0	0	0	0	C
	Community Service	0	0		0	0	0	0	1	1
	Restitution	1	0		1	0	0	0	0	2
	Undergo Treatment	3	3		46	0	1	2	2	57
	CPD Other	0	0		0	0	0	0	0	C
	Sentence Other	0	0		0	0	0	0	0	C
	Remain in Area	0	0		5	0	0	0	0	5
	Report to Probation Officer	2	0		121	2	0	5	3	133
	Notify Probation Officer	1	0		111	2	0	5	1	120
	Permit Probation Officer Visit	1	0		115	1	0	5	1	123

^{*} Data is provided from the CourtNet database.

^{*} Charges consist of all convicted charges within a case. A case may consist of one or multiple charges, the distinct count on cases counts the case only once.

Carlot Top Junior

ADMINISTRATIVE OFFICE OF THE COURTS Research and Statistics

Sentence Information on Specified Charges Convicted CY 2021 - CY 2022 STATEWIDE

Table 8: Fine Amount Imposed on Charges by Sentence Penalty Type

		Incarcerated		Alternative:	Alternative: Cond.		Alternative/Other	
		Prison	Incarcerated Jail	Probation	Discharged	Pay Fine Amount	Penalty	Grand Total
218A.1416	Fine Amount Imposed		3	14	3	8	1	29
	a. Fine: Partially Susp/CD		0	0	0	0	0	0
	b. Fine: No Susp/CD		2	8	2	8	0	20
	c. Fine: All Susp/CD		1	6	1	0	1	9
218A.1417	Fine Amount Imposed		4	13	2	1	3	23
	a. Fine: Partially Susp/CD		0	0	0	0	0	0
	b. Fine: No Susp/CD		0	1	1	1	0	3
	c. Fine: All Susp/CD		4	12	1	0	3	20
218A.1422	Fine Amount Imposed	2	24	47	18	47	7	145
	a. Fine: Partially Susp/CD	0	0	1	0	0	0	1
	b. Fine: No Susp/CD	2	9	4	10	47	0	72
	c. Fine: All Susp/CD	0	15	42	8	0	7	72
218A.1430	Fine Amount Imposed	3	5	41	1	1		51
	a. Fine: Partially Susp/CD	0	0	0	0	0		0
	b. Fine: No Susp/CD	1	0	0	0	1		2
	c. Fine: All Susp/CD	2	5	41	1	0		49
Grand Total	Fine Amount Imposed	5	36	115	24	57	11	248
	a. Fine: Partially Susp/CD	0	0	1	0	0	0	1
	b. Fine: No Susp/CD	3	11	13	13	57	0	97
	c. Fine: All Susp/CD	2	25	101	11	0	11	150

^{*} Data is provided from the CourtNet database.

^{*} Charges consist of all convicted charges within a case. A case may consist of one or multiple charges, the distinct count on cases counts the case only once.

THO PARTY OF JUNE

ADMINISTRATIVE OFFICE OF THE COURTS Research and Statistics

Sentence Information on Specified Charges Convicted CY 2021 - CY 2022 STATEWIDE

Table 9: Court Cost Imposed on Charges by Sentence Penalty Type

		Incarcerated		Alternative:	Alternative: Cond.			Alternative/	
		Prison	Incarcerated Jail	Probation	Discharged	Pay Fine Amount	Pay Court Cost	Other Penalty	Grand Total
218A.1416	Court Cost Imposed		121	183	38	8	36	16	402
	a. Fine: Partially Susp/CD		0	0	0	0	0	0	0
	b. Court Cost: No Susp/CD		98	143	31	8	35	0	315
	c. Court Cost: All Susp/CD		23	40	7	0	0	16	86
218A.1417	Court Cost Imposed		15	28	20		10	3	76
	a. Fine: Partially Susp/CD		0	0	0		0	0	0
	b. Court Cost: No Susp/CD		10	21	19		10	0	60
	c. Court Cost: All Susp/CD		5	7	1		0	3	16
218A.1422	Court Cost Imposed	5	57	112	51	16	58	11	310
	a. Fine: Partially Susp/CD	0	0	1	0	0	0	0	1
	b. Court Cost: No Susp/CD	4	33	85	46	16	58	0	242
	c. Court Cost: All Susp/CD	1	24	27	5	0	0	11	68
218A.1430	Court Cost Imposed	31	19	73		1	10	5	139
	a. Fine: Partially Susp/CD	0	0	0		0	0	0	0
	b. Court Cost: No Susp/CD	13	11	34		1	9	0	68
	c. Court Cost: All Susp/CD	17	8	33		0	0	5	63
Grand Total	Court Cost Imposed	36	212	396	109	25	114	35	927
	a. Fine: Partially Susp/CD	0	0	1	0	0	0	0	1
	b. Court Cost: No Susp/CD	17	152	283	96	25	112	0	685
	c. Court Cost: All Susp/CD	18	60	107	13	0	0	35	233

^{*} Data is provided from the CourtNet database.

^{*} Charges consist of all convicted charges within a case. A case may consist of one or multiple charges, the distinct count on cases counts the case only once.

CATATOF TUBE

ADMINISTRATIVE OFFICE OF THE COURTS

Research and Statistics

Sentence Information on Specified Charges Convicted CY 2021 - CY 2022 STATEWIDE

Table 10: Charges Convicted Categorized by Highest Sentence Penalty Type Served

		:	218A.1416		2	218A.1417	•		218A.142	2	2	218A.1430)	Grand Total		
		Charges	% of Chgs	Cases	Charges	% of Chgs	Cases	Charges	% of Chgs	Cases	Charges	% of Chgs	Cases	Charges	% of Chgs	Cases
Misdemeanor	Incarcerated Jail	940	23.3%	873	651	22.7%	435	740	5.5%	740	201	31.7%	201	2,532	12.1%	2,152
	Alternative: Home Incarceration	99	2.5%	97	29	1.0%	28	40	0.3%	40				168	0.8%	162
	Alternative: Probation	777	19.2%	741	477	16.7%	438	1,523	11.4%	1,523	100	15.7%	98	2,877	13.7%	2,683
	Alternative: Cond. Discharged	1,404	34.8%	1,380	755	26.4%	737	2,446	18.2%	2,445	75	11.8%	75	4,680	22.3%	4,497
	Pay Fine Amount	191	4.7%	189	224	7.8%	209	6,494	48.4%	6,493	66	10.4%	66	6,975	33.3%	6,861
	Pay Court Cost	112	2.8%	112	140	4.9%	140	271	2.0%	271	15	2.4%	15	538	2.6%	538
	No Sentence	70	1.7%	62	84	2.9%	78	449	3.3%	447	15	2.4%	15	618	2.9%	580
	Alternative/Other Penalty	447	11.1%	425	502	17.5%	474	1,452	10.8%	1,448	163	25.7%	163	2,564	12.2%	2,397
	Total	4,040	100.0%	3,842	2,862	100.0%	2,512	13,415	100.0%	13,402	635	100.0%	633	20,952	100.0%	19,491
Felony	Incarcerated Jail										1	33.3%	1	1	11.1%	1
	Alternative: Probation	1	100.0%	1										1	11.1%	1
	Alternative: Cond. Discharged							2	40.0%	2				2	22.2%	2
	Pay Fine Amount							2	40.0%	2				2	22.2%	2
	No Sentence										1	33.3%	1	1	11.1%	1
	Alternative/Other Penalty							1	20.0%	1	1	33.3%	1	2	22.2%	2
	Total	1	100.0%	1				5	100.0%	5	3	100.0%	3	9	100.0%	9
Grand Total		4,041	100.0%	3,842	2,862	100.0%	2,512	13,420	100.0%	13,407	638	100.0%	635	20,961	100.0%	19,498

^{*} Data is provided from the CourtNet database.

^{*} Charges consist of all convicted charges within a case. A case may consist of one or multiple charges, the distinct count on cases counts the case only once.

A CALLED TO STATE OF THE STATE

ADMINISTRATIVE OFFICE OF THE COURTS

Research and Statistics

Sentence Information on Specified Charges Convicted CY 2021 - CY 2022 STATEWIDE

DISTRICT COURT

Table 11: Charges with "Jail Time Imposed"

			Jail			Curu d Tatal
		218A.1416	218A.1417	218A.1422	218A.1430	Grand Total
Misdemeanor	Sentence Time Imposed	3,655	2,543	6,007	510	12,715
	a. Sentence Time Partially Susp/CD/HIP	425	601	536	148	1,710
	b. Sentence Time No Susp/CD/HIP	846	543	975	163	2,527
	Sentence Incarceration	1,271	1,144	1,511	311	4,237
	c. Sentence Time: All Susp/CD/HIP	2,381	1,399	4,495	199	8,474
	Sentence Probated	856	643	1,674	144	3,317
	a. Supervised Probation Time	290	89	221	8	608
	b. Unsupervised Probation	567	562	1,453	136	2,718
	Home Incarceration Imposed	102	31	40	0	173
Felony	Sentence Time Imposed	1		3	2	6
	a. Sentence Time Partially Susp/CD/HIP	0		0	0	0
	b. Sentence Time No Susp/CD/HIP	0		1	2	3
	Sentence Incarceration	0		1	2	3
	c. Sentence Time: All Susp/CD/HIP	1		2	0	3
	Sentence Probated	1		0	0	1
	a. Supervised Probation Time	0		0	0	0
	b. Unsupervised Probation	1		0	0	1
	Home Incarceration Imposed	0		0	0	0

Charges with "Jail Time Imposed"

		Jail			Cuand Takal
	218A.1416	218A.1417	218A.1422	218A.1430	Grand Total
Sentence Time Imposed	3,656	2,543	6,010	512	12,721
a. Sentence Time Partially Susp/CD/HIP	425	601	536	148	1,710
b. Sentence Time No Susp/CD/HIP	846	543	976	165	2,530
Sentence Incarceration	1,271	1,144	1,512	313	4,240
c. Sentence Time: All Susp/CD/HIP	2,382	1,399	4,497	199	8,477
Sentence Probated	857	643	1,674	144	3,318
a. Supervised Probation Time	290	89	221	8	608
b. Unsupervised Probation	568	562	1,453	136	2,719
Home Incarceration Imposed	102	31	40	0	173

^{*} Data is provided from the CourtNet database.

^{*} Charges consist of all convicted charges within a case. A case may consist of one or multiple charges, the distinct count on cases counts the case only once.

THO PARTY OF JUNE

ADMINISTRATIVE OFFICE OF THE COURTS

Research and Statistics

Sentence Information on Specified Charges Convicted CY 2021 - CY 2022 STATEWIDE

Table 12: "Jail Time Imposed" (in Days) by Charge Level and Class

		Charges	Avg. Sentence Imposed Days	Median Sentence Imposed Days
218A.1416	Felony	1	365	365
	Misdemeanor	3,655	259	360
218A.1417	Misdemeanor	2,543	210	180
218A.1422	Felony	3	25	30
	Misdemeanor	6,007	44	45
218A.1430	Felony	2	68	68
	Misdemeanor	510	147	90
Grand Total		12,721	143	45

Table 13: "Jail Incarceration Time" (in Days) by Charge Level and Class

		Charges	Avg. Net Incarceration Days	Median Net Incarceration Days
218A.1416	Misdemeanor	1,271	100	60
218A.1417	Misdemeanor	1,144	60	30
218A.1422	Felony	1	1	1
	Misdemeanor	1,509	16	7
218A.1430	Felony	2	68	68
	Misdemeanor	311	40	20
Grand Total		4,238	55	24

^{*} Data is provided from the CourtNet database.

^{*} Charges consist of all convicted charges within a case. A case may consist of one or multiple charges, the distinct count on cases counts the case only once.

CATATOF TUBE

ADMINISTRATIVE OFFICE OF THE COURTS

Research and Statistics

Sentence Information on Specified Charges Convicted CY 2021 - CY 2022 STATEWIDE

DISTRICT COURT

Table 14: Charges with Alternative Sentence/Sentence Conditions by Sentence Penalty Type (Charges can have multiple conditions)

		Incarcerated Jail	Alternative: Home Incarceration	Alternative: Probation	Alternative: Cond. Discharged	Pay Fine Amount	Pay Court Cost	No Sentence	Alternative/ Other Penalty	Grand Total
218A.1416	1. Charges	940	99	778	1,404	191	112	70	447	4,041
	2. Cases	873	97	741	1,380	189	112	62	425	3,842
	Alcohol Drug Education	1	0	3	4	0	0	0	1	9
	Traffic School	0	0	1	0	0	0	0	0	1
	Community Service	0	0	1	3	0	1	0	0	5
	Sentence Other	0	0	0	0	0	0	0	0	0
	Restitution	6	0	5	0	0	1	0	0	12
	Undergo Treatment	40	19	193	31	7	8	0	7	305
	CPD Other	0	0	0	0	0	0	0	0	0
	Remain in Area	0	0	0	0	0	0	0	0	0
	Report to Probation Officer	7	2	150	0	0	0	0	1	160
	Notify Probation Officer	0	0	0	0	0	0	0	0	0
	Permit Probation Officer Visit	0	0	1	0	0	0	0	0	1
218A.1417	1. Charges	651	29	477	755	224	140	84	502	2,862
	2. Cases	435	28	438	737	209	140	78	474	2,512
	Alcohol Drug Education	2	1	1	3	1	0	0	1	9
	Traffic School	0	0	0	0	0	0	0	0	0
	Community Service	2	0	2	1	0	0	0	0	5
	Sentence Other	0	0	0	0	0	0	0	0	0
	Restitution	2	1	0	1	0	0	0	1	5
	Undergo Treatment	8	1	31	9	2	3	0	7	61
	CPD Other	0	0	0	0	0	0	0	0	0
	Remain in Area	0	0	0	1	0	0	0	0	1
	Report to Probation Officer	0	0	2	1	0	0	0	0	3
	Notify Probation Officer	0	0	0	0	0	0	0	0	0
	Permit Probation Officer Visit	2	0	0	0	0	0	0	0	2

^{*} Data is provided from the CourtNet database.

Page 13 of 16

^{*} Charges consist of all convicted charges within a case. A case may consist of one or multiple charges, the distinct count on cases counts the case only once.

Copy of July 10

ADMINISTRATIVE OFFICE OF THE COURTS

Research and Statistics

Sentence Information on Specified Charges Convicted CY 2021 - CY 2022 STATEWIDE

Table 14 (Cont.): Charges with Alternative Sentence/Sentence Conditions by Sentence Penalty Type (Charges can have multiple conditions)

		Incarcerated Jail	Alternative: Home Incarceration	Alternative: Probation	Alternative: Cond. Discharged	Pay Fine Amount	Pay Court Cost	No Sentence	Alternative/ Other Penalty	Grand Total
218A.1422	1. Charges	740	40	1,523	2,448	6,496	271	449	1,453	13,420
	2. Cases	740	40	1,523	2,447	6,495	271	447	1,449	13,407
	Alcohol Drug Education	0	0	4	6	2	1	0	0	13
	Traffic School	0	0	0	1	0	0	0	0	1
	Community Service	7	0	126	11	0	7	0	6	157
	Sentence Other	0	0	0	0	0	0	0	0	0
	Restitution	1	0	5	8	1	0	0	2	17
	Undergo Treatment	5	0	77	7	9	1	0	4	103
	CPD Other	0	0	0	0	0	0	0	0	0
	Remain in Area	0	0	0	0	0	0	0	0	0
	Report to Probation Officer	0	0	1	0	0	0	0	0	1
	Notify Probation Officer	4	0	0	1	0	0	0	0	5
	Permit Probation Officer Visit	0	0	0	0	0	0	0	0	0
218A.1430	1. Charges	202		100	75	66	15	16	164	638
	2. Cases	201		98	75	66	15	16	164	635
	Alcohol Drug Education	0		1	0	0	0	0	0	1
	Traffic School	0		0	0	0	0	0	0	0
	Community Service	3		1	0	0	0	0	0	4
	Sentence Other	0		0	0	0	0	0	0	0
	Restitution	0		0	0	0	0	0	0	0
	Undergo Treatment	1		2	1	0	0	0	1	5
	CPD Other	0		0	0	0	0	0	0	0
	Remain in Area	0		0	0	0	0	0	0	0
	Report to Probation Officer	0		1	0	0	0	0	0	1
	Notify Probation Officer	0		0	0	0	0	0	0	0
	Permit Probation Officer Visit	0		0	0	0	0	0	0	0

^{*} Data is provided from the CourtNet database.

^{*} Charges consist of all convicted charges within a case. A case may consist of one or multiple charges, the distinct count on cases counts the case only once.

THO TO SUBJECT OF SUBJ

ADMINISTRATIVE OFFICE OF THE COURTS Research and Statistics

Sentence Information on Specified Charges Convicted CY 2021 - CY 2022 STATEWIDE

Table 15: Fine Amount Imposed on Charges by Sentence Penalty Type

		Incarcerated Jail	Alternative: Probation	Alternative: Home Incarceration	Alternative: Cond. Discharged	Pay Fine Amount	Pay Court Cost	Alternative/Other Penalty	Grand Total
218A.1416	Fine Amount Imposed	35	56	3	90	191	1	19	395
	a. Fine: Partially Susp/CD	0	0	0	0	1	0	0	1
	b. Fine: No Susp/CD	21	52	3	84	190	0	0	350
	c. Fine: All Susp/CD	14	4	0	6	0	1	19	44
218A.1417	Fine Amount Imposed	43	59	3	117	224	19	34	499
	a. Fine: Partially Susp/CD	0	0	0	0	6	0	0	6
	b. Fine: No Susp/CD	29	55	3	105	218	0	0	410
	c. Fine: All Susp/CD	14	4	0	12	0	19	34	83
218A.1422	Fine Amount Imposed	195	478	10	1,201	6,491	39	465	8,879
	a. Fine: Partially Susp/CD	2	1	0	4	74	0	0	81
	b. Fine: No Susp/CD	75	461	9	1,036	6,417	0	0	7,998
	c. Fine: All Susp/CD	118	16	1	161	0	38	465	799
218A.1430	Fine Amount Imposed	29	12		16	66	4	21	148
	a. Fine: Partially Susp/CD	0	1		0	4	0	0	5
	b. Fine: No Susp/CD	17	9		14	62	0	0	102
	c. Fine: All Susp/CD	12	2		2	0	4	21	41
Grand Total	Fine Amount Imposed	302	605	16	1,424	6,972	63	539	9,921
	a. Fine: Partially Susp/CD	2	2	0	4	85	0	0	93
	b. Fine: No Susp/CD	142	577	15	1,239	6,887	0	0	8,860
	c. Fine: All Susp/CD	158	26	1	181	0	62	539	967

^{*} Data is provided from the CourtNet database.

^{*} Charges consist of all convicted charges within a case. A case may consist of one or multiple charges, the distinct count on cases counts the case only once.

Capar OF JURILL

ADMINISTRATIVE OFFICE OF THE COURTS

Research and Statistics

Sentence Information on Specified Charges Convicted CY 2021 - CY 2022 STATEWIDE

Table 16: Cost Imposed on Charges by Sentence Penalty Type

		Incarcerated Jail	Alternative: Home Incarceration	Alternative: Probation	Pay Fine Amount	Pay Court Cost	Alternative/Other Penalty	Grand Total
218A.1416	Court Cost Imposed	457	75	403	107	112	131	1,285
	a. Fine: Partially Susp/CD	0	0	0	1	0	0	1
	b. Court Cost: No Susp/CD	78	53	145	101	110	0	487
	c. Court Cost: All Susp/CD	377	20	254	4	0	131	786
218A.1417	Court Cost Imposed	167	11	171	125	140	94	708
	a. Fine: Partially Susp/CD	0	0	0	3	0	0	3
	b. Court Cost: No Susp/CD	79	8	113	120	138	0	458
	c. Court Cost: All Susp/CD	84	3	54	4	0	94	239
218A.1422	Court Cost Imposed	301	21	986	4,460	271	516	6,555
	a. Fine: Partially Susp/CD	2	0	1	51	0	0	54
	b. Court Cost: No Susp/CD	131	15	898	4,253	261	0	5,558
	c. Court Cost: All Susp/CD	166	6	84	195	0	516	967
218A.1430	Court Cost Imposed	94		45	42	15	61	257
	a. Fine: Partially Susp/CD	0		1	3	0	0	4
	b. Court Cost: No Susp/CD	26		29	38	15	0	108
	c. Court Cost: All Susp/CD	68		15	4	0	61	148
Grand Total	Court Cost Imposed	1,019	107	1,605	4,734	538	802	8,805
	a. Fine: Partially Susp/CD	2	0	2	58	0	0	62
	b. Court Cost: No Susp/CD	314	76	1,185	4,512	524	0	6,611
	c. Court Cost: All Susp/CD	695	29	407	207	0	802	2,140

^{*} Data is provided from the CourtNet database.

^{*} Charges consist of all convicted charges within a case. A case may consist of one or multiple charges, the distinct count on cases counts the case only once.